



ASSESSMENT REPORT 2018

Zurich Insurance Group



INTRODUCTION

The Assessment report is designed to provide feedback to signatories to support ongoing learning and development.

A brief description of the each section of this report and how it should be interpreted is provided below. The high-level assessment methodology can be found here and a companion document explaining the assessment of each indicator can be found here

ORGANISATIONAL OVERVIEW

This section provides an overview of the main characteristics of your organisation. This determined which modules and indicators you reported on and determines your peer groups.

SUMMARY SCORECARD

This section provides an overview of your aggregate score for each module and the median score. These bands range from 'A+' (top band) to 'E' (lowest band).

ASSESSMENT BY MODULE

For each module you reported on, you will see a section that shows your:

- Year-on-year performance
- Indicator scorecard
- · Section scores
- · Comparison to peer groups

PEER COMPARISON Your total aggregated to

are calculated

signatories.

YEAR ON YEAR PERFORMANCE

INDICATOR SCORECARD

assessed indicator within each module.

Your total aggregated performance band for each module will be compared against your peer groups in a series of distribution charts.

These charts show the trend in your module band over the last three years, and also shows the trend across the average of all reporting

Your indicator scorecard summarises the scores you achieved for each

These will range from zero stars to three stars. It also provides basic

information about the performance of your organisation compared with

other signatories that responded to that indicator. The number of stars determines your overall module score. Please refer to the assessment

methodology summary for additional information about how these scores

PUBLISHING IN THE DATA PORTAL

Assessment Reports and private Transparency Reports are confidential and only accessible to the reporting signatory on the Data Portal.

However, the Data Portal does facilitate signatories to share these reports bilaterally with other signatories.

To request access, use the "Find A Report" tab to search, and click "Request access". To check pending requests on your own reports, go to "Settings and Requests" tab. Your nominated Data Portal Contact can approve or decline requests.

It is permitted to publish your Assessment Report outside of the Data Portal, however you must take every care not to represent scores out of context, and include access to or references to: the PRI assessment methodology; your full Assessment Report (if only a section is published); and your Transparency Report.

PRI DISCLAIMER

This document is based on information reported directly by signatories. Moreover, the underlying information has not been audited by the PRI or any other party acting on its behalf. While every effort has been made to produce a fair representation of performance, no representations or warranties are made as to the accuracy of the information presented, and no responsibility or liability can be accepted for damage caused by use of or reliance on the information contained within this report.

Organisational Overview

This section provides an overview of your organisation. These characteristics are used to define your peer groups.

,	7 . 3 .			
MAIN CHARACTERISTICS				
Name	Zurich Insurance Group			
Signatory Category	Asset Owner			
Signatory Type	Insurance company			
Size	US\$ > 10 billion AUM			
Signed PRI Initiative	2012			
Region	Europe			
Country	Switzerland			
Disclosure of Voluntary Indicators	100% from 52 Voluntary indicators			

YOUR ORGANISATION'S ASSETS UNDER MANAGEMENT (AUM)†					
Asset Class	Internally Managed	Externally Managed			
Listed equity	<10%	<10%			
Fixed income	10-50%	10-50%			
Private equity	0	<10%			
Property	<10%	0			
nfrastructure	0	0			
Commodities	0	0			
Hedge funds	0	<10%			
Forestry	0	0			
Farmland	0	0			
nclusive finance	0	0			
Cash	<10%	0			
Other 1	<10%	<10%			
Other 2	<10%	<10%			

 $[\]uparrow$ Asset classes were aggregated to four ranges: 0%; <10%; 10-50% and >50%

Summary Scorecard

AUM	Module Name	Your Score Your Score	Median Score
	01.Strategy & Governance	A+	A
Indirect - M	lanager Sel., App. & Mon		
<10%	02. Listed Equity	A	В
10-50%	03. Fixed Income - SSA	A	В
10-50%	04. Fixed Income - Corporate Financial	A	В
10-50%	05. Fixed Income - Corporate Non-Financial	A	В
<10%	06. Fixed Income - Securitised	E	I _B
<10%	07. Private Equity	A	В
Direct & Ac	tive Ownership Modules		
<10%	10. Listed Equity - Incorporation	В	В
<10%	11. Listed Equity - Active Ownership	В	В
10-50%	12. Fixed Income - SSA	В	В
<10%	13. Fixed Income - Corporate Financial	A	B
<10%	14. Fixed Income - Corporate Non-Financial	A	B
<10%	17. Property	В	B

Strategy And Governance

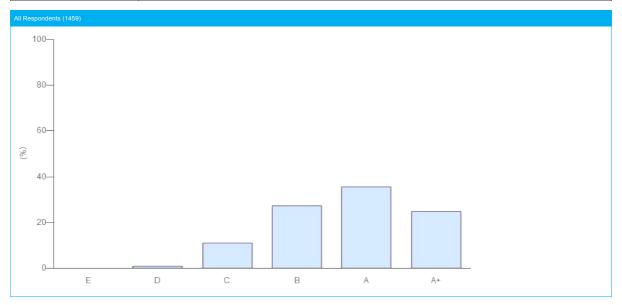
Indicator Scorecard

Module	Strategy and Governance
Total Score	30 ★ (out of a maximum 30 ★ from 10 indicators including the following additionally assessed indicators: SG 08.a, SG 08.b, SG 11)
Band	A+

SECTION	INDICATOR			MEDIAN	YOUR	CHANGE AGAINST
SECTION	NUMBER	TYPE	TOPIC	PEER SCORE (# PEERS)	SCORE	LAST YEAR
	SG 01	CORE	RI Policy and coverage	★★★ (1460)	***	_
RI Policy	SG 02	CORE	Publicly available RI policy or guidance documents	★★☆ (1460)	***	•
	SG 03	CORE	Conflicts of interest	★★★ (1460)	***	_
Objective & Strategies	SG 05	CORE	RI goals and objectives	★★★ (1460)	***	_
	SG 07	CORE	RI roles and responsibilities	★★★ (1460)	***	_
Governance & Human Resources	SG 08a	ADDITIONAL	RI in performance management & rewards	★★★ (1460)	***	_
	SG 08b	ADDITIONAL	RI in personal development / training	★★★ (1460)	***	_
	SG 09	CORE	Collaborative organisations / initiatives	★★☆ (1460)	***	-
Promoting RI	SG 10	CORE	Promoting RI independently	★★☆ (1460)	***	_
	SG 11	ADDITIONAL	Dialogue with public policy makers or standard setters	☆☆☆ (1460)	***	_
ESG Issues In Asset Allocation	SG 14	ADDITIONAL	Investment risks and opportunity	★★★ (1460)	***	_
Assurance of Responses	CM 01	ADDITIONAL	Assurance, verification, or review	★★☆ (1460)	***	•

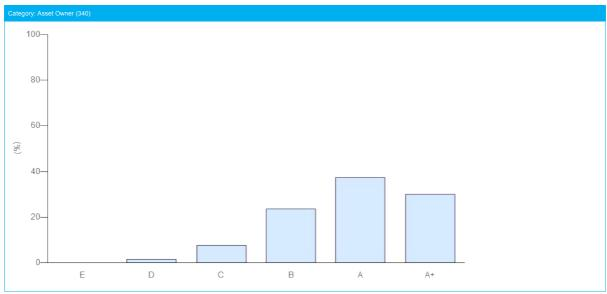
Your Strategy and Governance module score has been compared to relevant peer groups in a series of distribution charts below.

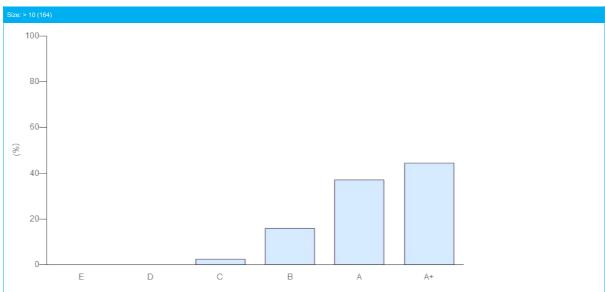
Module	STRATEGY AND GOVERNANCE
Band	A+



Your Strategy and Governance module score has been compared to relevant peer groups in a series of distribution charts below.

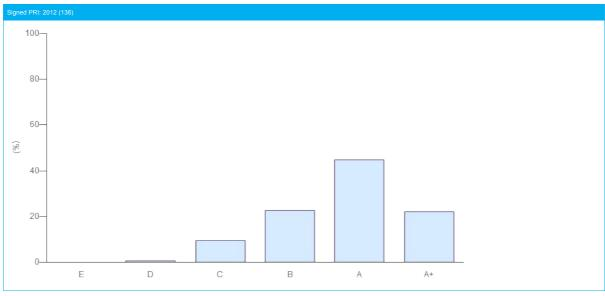
Module	STRATEGY AND GOVERNANCE
Band	A+

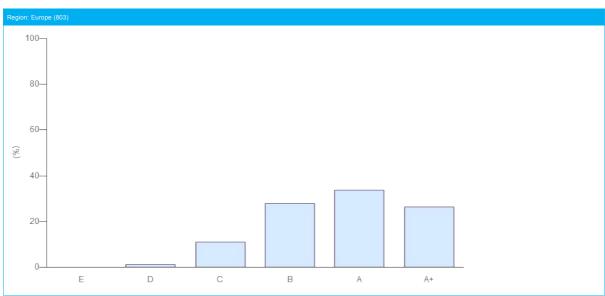




Your Strategy and Governance module score has been compared to relevant peer groups in a series of distribution charts below.

Module	STRATEGY AND GOVERNANCE
Band	A+





Your Company Year-On-Year Performance

Average Year-On-Year Trends



Indirect - Listed Equity

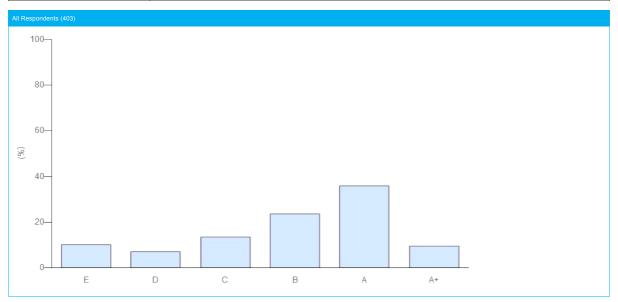
Indicator Scorecard

Module	Indirect - Listed Equity
Total Score	35 ★ (out of a maximum 39 ★ from 13 indicators including the following additionally assessed indicators: SAM 02.2b, SAM 02.4, SAM 03.1b, SAM 05.2)
Band	A

OFOTION	INDICATOR			MEDIAN	YOUR	CHANGE AGAINST LAST
SECTION	NUMBER	TYPE	TOPIC	PEER SCORE (# PEERS)	SCORE	YEAR
Overview	SG 12.3	CORE	Selection, appointment and review of investment consultants	*** (124)	N/A	_
Overview	SG 12.5	CORE	Monitoring fiduciary managers	*** (123)	N/A	_
	SAM 02.1	CORE	Selection - RI in documentation	★★★ (466)	***	_
	SAM 02.2a	CORE	Selection - Strategy	★★★ (466)	***	_
	SAM 02.2b	ADDITIONAL	Selection - ESG people/oversight	★★★ (466)	***	_
	SAM 02.2c	CORE	Selection - Portfolio construction/valuation	★★☆ (466)	***	_
Selection	SAM 02.3	CORE	Selection processes - General	*** (466)	***	_
Selection	SAM 02.4	ADDITIONAL	Selection processes - RI considerations	*** (466)	***	_
	SAM 03.1a	ADDITIONAL	Selection -Engagement	★★☆ (466)	***	•
	SAM 03.1b	ADDITIONAL	Selection - (Proxy) voting	☆☆☆ (466)	***	•
	SAM 03.2	ADDITIONAL	Selection - Engagement effectiveness	★★☆ (466)	***	_
	SAM 03.3	ADDITIONAL	Selection - (Proxy) voting effectiveness	☆☆☆ (466)	***	_
	SAM 04.1	CORE	Appointment - General	★★☆ (466)	***	_
Appointment	SAM 04.2	CORE	Appointment - Objectives & Controls	*** (466)	***	_
	SAM 04.4	ADDITIONAL	Appointment - Incentives & Controls	★★☆ (466)	***	•
	SAM 05.1	CORE	Monitoring - General	★★☆ (466)	***	_
	SAM 05.2	ADDITIONAL	Monitoring - Measuring progress	★★★ (1450)	***	_
Monitoring	SAM 06.1a	ADDITIONAL	Monitoring - Engagements	★★☆ (466)	***	•
	SAM 06.1b	ADDITIONAL	Monitoring - (proxy) Voting	☆☆☆ (466)	***	•
	SAM 07	CORE	Percentages of (proxy) votes cast	☆☆☆ (466)	***	•
Outputs and Outcomes	SAM 09.1	ADDITIONAL	Examples of ESG factors	*** (466)	***	_
Communication	SG 19	CORE	Disclosure of RI considerations	★☆☆ (466)	***	_

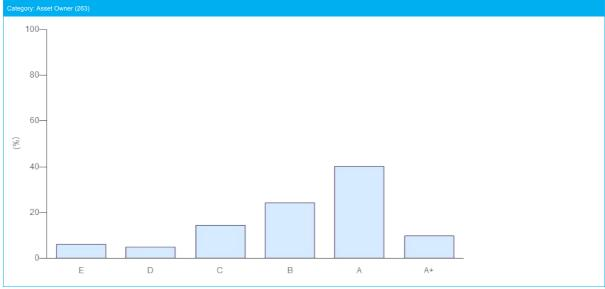
Your Indirect - Listed Equity module score has been compared to relevant peer groups in a series of distribution charts below.

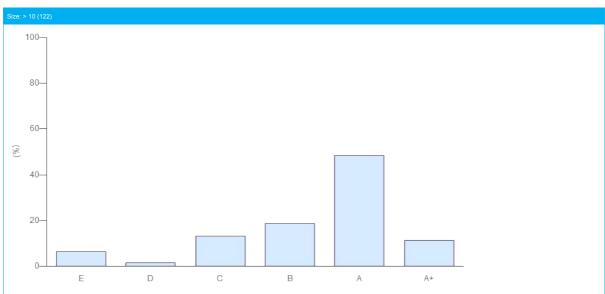
Module	INDIRECT - LISTED EQUITY
Band	A



Your Indirect - Listed Equity module score has been compared to relevant peer groups in a series of distribution charts below.

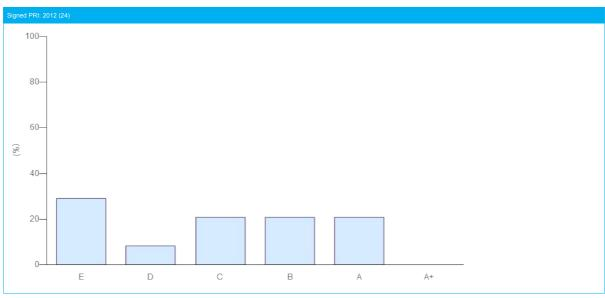
Module	INDIRECT - LISTED EQUITY
Band	A

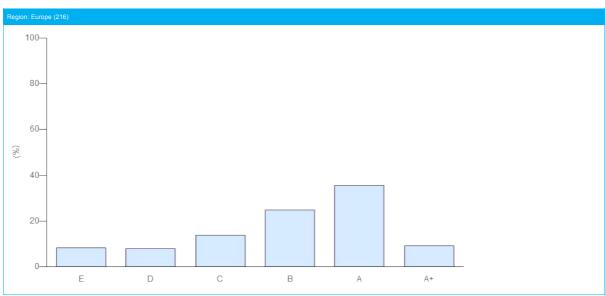




Your Indirect - Listed Equity module score has been compared to relevant peer groups in a series of distribution charts below.

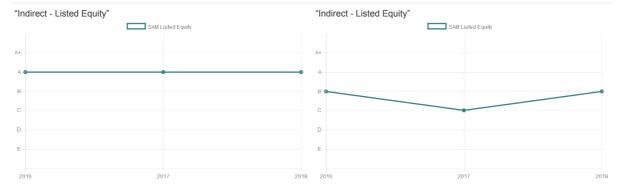
Module	INDIRECT - LISTED EQUITY
Band	A





Your Company Year-On-Year Performance

Average Year-On-Year Trends



Indirect - Fixed Income SSA

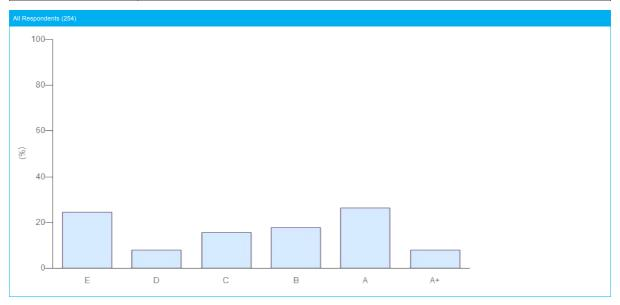
Indicator Scorecard

Module	Indirect - Fixed Income SSA
Total Score	32 ★ (out of a maximum 36 ★ from 12 indicators including the following additionally assessed indicators: SAM 02.2b, SAM 02.4, SAM 09.1, SAM 05.2)
Band	A

OFOTION			INDICATOR	MEDIAN	YOUR	CHANGE AGAINST LAST
SECTION	NUMBER	TYPE	TOPIC	PEER SCORE (# PEERS)	SCORE	YEAR
Overview	SG 12.3	CORE	Selection, appointment and review of investment consultants	*** (73)	N/A	-
Overview	SG 12.5	CORE	Monitoring fiduciary managers	*** (79)	N/A	_
	SAM 02.1	CORE	Selection - RI in documentation	★★☆ (298)	***	•
	SAM 02.2a	CORE	Selection - Strategy	★★★ (298)	***	_
	SAM 02.2b	ADDITIONAL	Selection - ESG people/oversight	★★☆ (298)	***	_
Selection	SAM 02.2c	CORE	Selection - Portfolio construction/valuation	★☆☆ (298)	***	_
	SAM 02.3	CORE	Selection processes - General	★★★ (298)	***	_
	SAM 02.4	ADDITIONAL	Selection processes - RI considerations	*** (298)	***	_
	SAM 03.1	ADDITIONAL	Selection processes - RI considerations	*** (298)	***	•
	SAM 04.1	CORE	Appointment - General	*** (298)	***	_
Appointment	SAM 04.2	CORE	Appointment - Objectives & Controls	*** (298)	***	_
	SAM 04.4	ADDITIONAL	Appointment - Incentives & Controls	*** (298)	***	•
Monitoring	SAM 05.1	CORE	Monitoring - General	*** (298)	***	_
Monitoring	SAM 05.2	ADDITIONAL	Monitoring - Measuring progress	*** (298)	***	_
Outputs and Outcomes	SAM 09.1	ADDITIONAL	Examples of ESG factors	*** (298)	***	_
Communication	SG 19	CORE	Disclosure of RI considerations	*** (298)	***	_

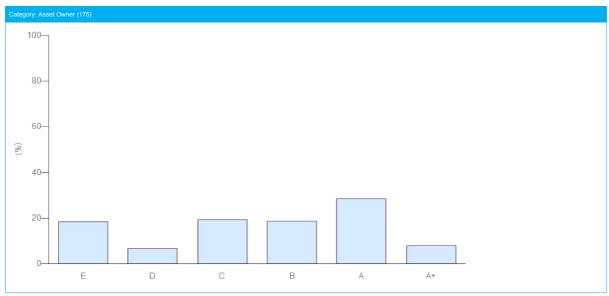
Your Indirect - Fixed Income SSA module score has been compared to relevant peer groups in a series of distribution charts below.

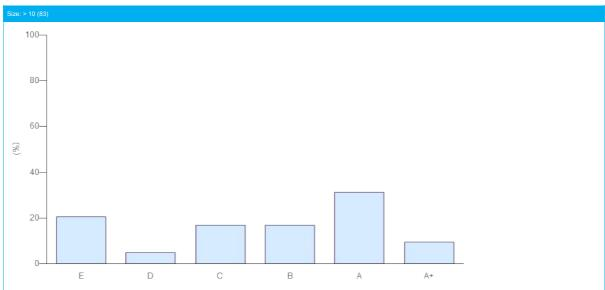
Module	INDIRECT - FIXED INCOME SSA
Band	A



Your Indirect - Fixed Income SSA module score has been compared to relevant peer groups in a series of distribution charts below.

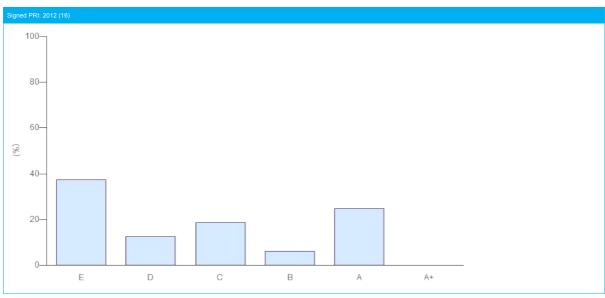
Module	INDIRECT - FIXED INCOME SSA
Band	A

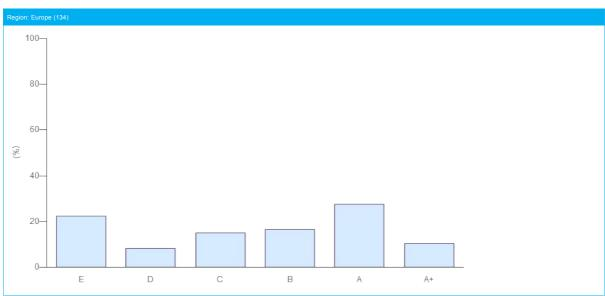




Your Indirect - Fixed Income SSA module score has been compared to relevant peer groups in a series of distribution charts below.

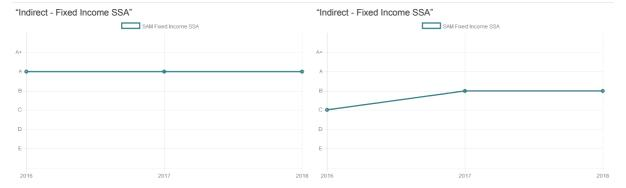
Module	INDIRECT - FIXED INCOME SSA
Band	A





Your Company Year-On-Year Performance

Average Year-On-Year Trends



Indirect - Fixed Income Corporate (Financial)

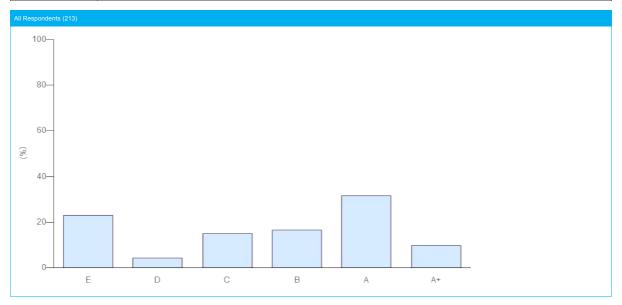
Indicator Scorecard

Module	Indirect - Fixed Income Corporate (Financial)	
Total Score	34 ★ (out of a maximum 36 ★ from 12 indicators including the following additionally assessed indicators: SAM 05.2, SAM 02.2b, SAM 02.4, SAM 09.1)	
Band	A	

OF OF ION			INDICATOR	MEDIAN	YOUR	CHANGE AGAINST LAST
SECTION	NUMBER	TYPE	TOPIC	PEER SCORE (# PEERS)	SCORE	YEAR
Overview	SG 12.3	CORE	Selection, appointment and review of investment consultants	*** (50)	N/A	_
Overview	SG 12.5	CORE	Monitoring fiduciary managers	*** (79)	N/A	_
	SAM 02.1	CORE	Selection - RI in documentation	★★☆ (316)	***	_
	SAM 02.2a	CORE	Selection - Strategy	*** (316)	***	_
	SAM 02.2b	ADDITIONAL	Selection - ESG people/oversight	★★☆ (316)	***	_
Selection	SAM 02.2c	CORE	Selection - Portfolio construction/valuation	★☆☆ (316)	***	_
Selection	SAM 02.3	CORE	Selection processes - General	*** (316)	***	_
	SAM 02.4	ADDITIONAL	Selection processes - RI considerations	*** (316)	***	-
	SAM 03.1a	ADDITIONAL	Selection -Engagement	☆☆☆ (316)	***	-
	SAM 03.2	ADDITIONAL	Selection - Engagement effectiveness	対対対 (316)	***	_
	SAM 04.1	CORE	Appointment - General	★☆☆ (316)	***	_
Appointment	SAM 04.2	CORE	Appointment - Objectives & Controls	☆☆☆ (316)	***	_
	SAM 04.4	ADDITIONAL	Appointment - Incentives & Controls	★☆☆ (316)	***	•
	SAM 05.1	CORE	Monitoring - General	★★☆ (316)	***	_
Monitoring	SAM 05.2	ADDITIONAL	Monitoring - Measuring progress	☆☆☆ (316)	***	_
	SAM 06.1	ADDITIONAL	Monitoring engagements	*** (316)	***	_
Outputs and Outcomes	SAM 09.1	ADDITIONAL	Examples of ESG factors	*** (316)	***	_
Communication	SG 19	CORE	Disclosure of RI considerations	*** (316)	***	_

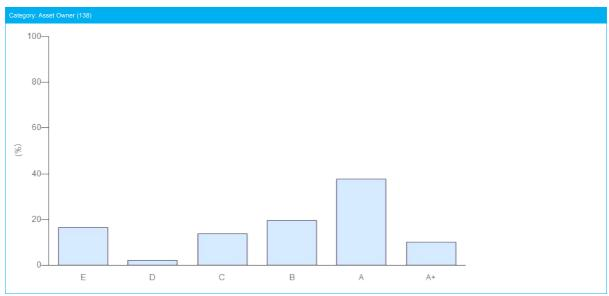
Your Indirect - Fixed Income Corporate Financial module score has been compared to relevant peer groups in a series of distribution charts below.

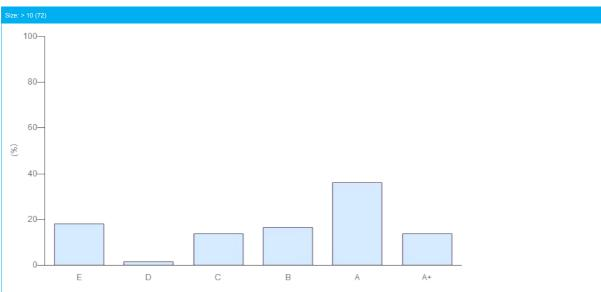
Module	INDIRECT - FIXED INCOME CORPORATE FINANCIAL
Band	A



Your Indirect - Fixed Income Corporate Financial module score has been compared to relevant peer groups in a series of distribution charts below.

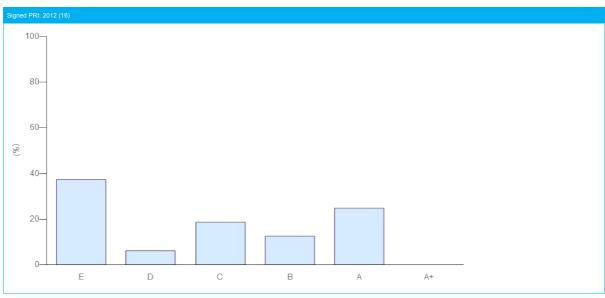
N	lodule	INDIRECT - FIXED INCOME CORPORATE FINANCIAL	
В	Band	A	

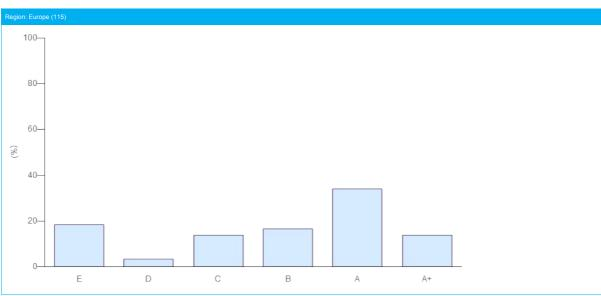




Your Indirect - Fixed Income Corporate Financial module score has been compared to relevant peer groups in a series of distribution charts below.

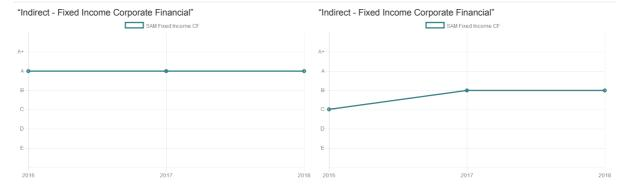
Module	INDIRECT - FIXED INCOME CORPORATE FINANCIAL
Band	A





Your Company Year-On-Year Performance

Average Year-On-Year Trends



Indirect - Fixed Income Corporate (Non-Financial)

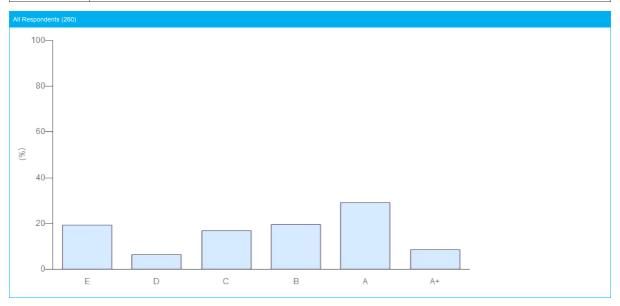
Indicator Scorecard

Module	Indirect - Fixed Income Corporate (Non-Financial)	
Total Score	34 ★ (out of a maximum 36 ★ from 12 indicators including the following additionally assessed indicators: SAM 05.2, SAM 02.2b, SAM 02.4, SAM 09.1)	
Band	A	

	INDICATOR			MEDIAN	YOUR	CHANGE AGAINST LAST
SECTION	NUMBER	TYPE	TOPIC	PEER SCORE (# PEERS)	SCORE	YEAR
Overview	SG 12.3	CORE	Selection, appointment and review of investment consultants	*** (59)	N/A	_
Overview	SG 12.5	CORE	Monitoring fiduciary managers	*** (90)	N/A	_
	SAM 02.1	CORE	Selection - RI in documentation	★★☆ (344)	***	_
	SAM 02.2a	CORE	Selection - Strategy	*** (344)	***	_
	SAM 02.2b	ADDITIONAL	Selection - ESG people/oversight	★★☆ (344)	***	_
Selection	SAM 02.2c	CORE	Selection - Portfolio construction/valuation	★☆☆ (344)	***	_
Selection	SAM 02.3	CORE	Selection processes - General	*** (344)	***	_
	SAM 02.4	ADDITIONAL	Selection processes - RI considerations	*** (344)	***	_
	SAM 03.1a	ADDITIONAL	Selection -Engagement	*** (344)	***	_
	SAM 03.2	ADDITIONAL	Selection - Engagement effectiveness	*** (344)	***	_
	SAM 04.1	CORE	Appointment - General	*** (344)	***	_
Appointment	SAM 04.2	CORE	Appointment - Objectives & Controls	*** (344)	***	_
	SAM 04.4	ADDITIONAL	Appointment - Incentives & Controls	★☆☆ (344)	***	•
Monitoring	SAM 05.1	CORE	Monitoring - General	★★☆ (344)	***	_
	SAM 05.2	ADDITIONAL	Monitoring - Measuring progress	*** (344)	***	_
	SAM 06.1	ADDITIONAL	Monitoring - Engagements	*** (344)	***	_
Outputs and Outcomes	SAM 09.1	ADDITIONAL	Examples of ESG factors	*** (344)	***	_
Communication	SG 19	CORE	Disclosure of RI considerations	*** (344)	***	_

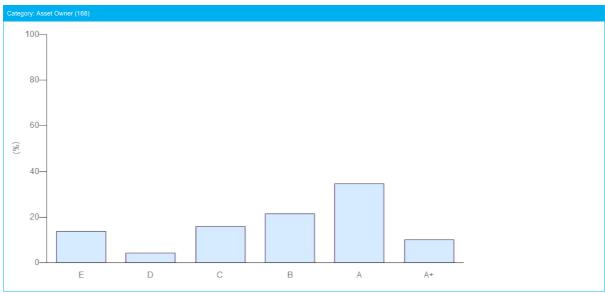
Your Indirect - Fixed Income Corporate Non Financial module score has been compared to relevant peer groups in a series of distribution charts below.

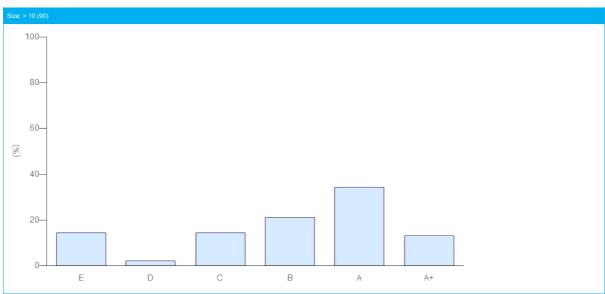
Module	INDIRECT - FIXED INCOME CORPORATE NON FINANCIAL
Band	A



Your Indirect - Fixed Income Corporate Non Financial module score has been compared to relevant peer groups in a series of distribution charts below.

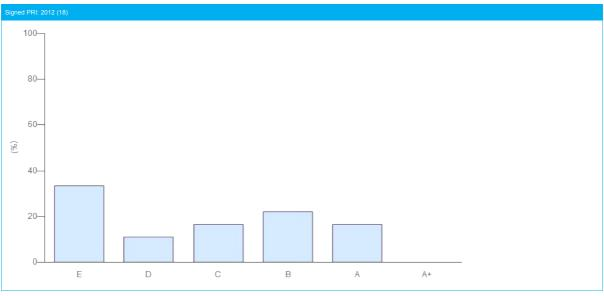
Module	INDIRECT - FIXED INCOME CORPORATE NON FINANCIAL
Band	A

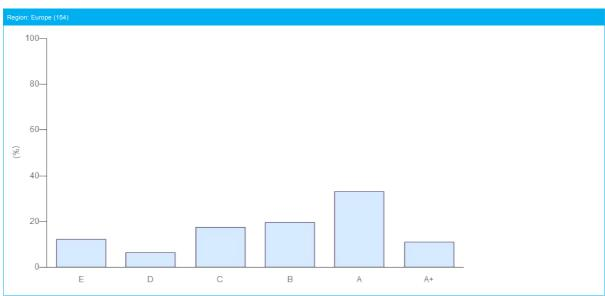




Your Indirect - Fixed Income Corporate Non Financial module score has been compared to relevant peer groups in a series of distribution charts below.

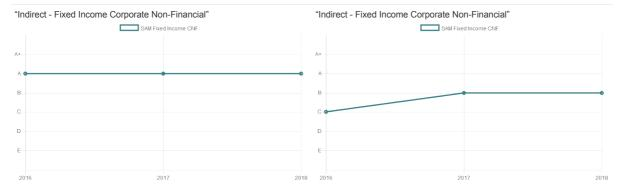
Module	INDIRECT - FIXED INCOME CORPORATE NON FINANCIAL
Band	A





Your Company Year-On-Year Performance

Average Year-On-Year Trends



Indirect - Private Equity

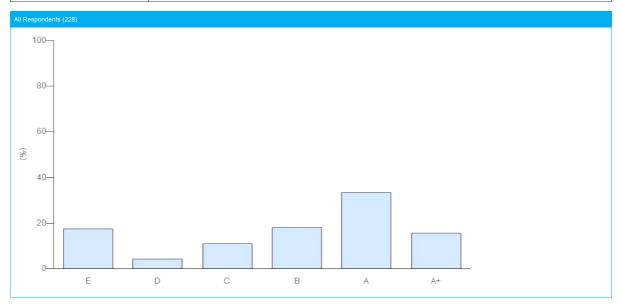
Indicator Scorecard

Module	Indirect - Private Equity
Total Score	30 ★ (out of a maximum 36 ★ from 12 indicators including the following additionally assessed indicators: SAM 02.2b, SAM 02.4, SAM 09.1, SAM 04.4)
Band	A

SECTION	INDICATOR			MEDIAN	YOUR	CHANGE AGAINST LAST
	NUMBER	TYPE	ТОРІС	PEER SCORE (# PEERS)	SCORE	YEAR
Overview	SG 12.3	CORE	Selection, appointment and review of investment consultants	*** (34)	N/A	_
Overview	SG 12.5	CORE	Monitoring fiduciary managers	*** (76)	N/A	_
	SAM 02.1	CORE	Selection - RI in documentation	★★★ (311)	***	_
	SAM 02.2a	CORE	Selection - Strategy	★★★ (311)	***	_
Selection	SAM 02.2b	ADDITIONAL	Selection - ESG people/oversight	★★★ (311)	***	_
Selection	SAM 02.2c	CORE	Selection - Portfolio construction/valuation	★★☆ (311)	***	•
	SAM 02.3	CORE	Selection processes - General	*** (311)	***	_
	SAM 02.4	ADDITIONAL	Selection processes - RI considerations	*** (311)	***	_
	SAM 04.1	CORE	Appointment - General	★★☆ (311)	***	_
Appointment	SAM 04.2	CORE	Appointment - Objectives & Controls	*** (311)	***	-
	SAM 04.4	CORE	Appointment - Incentives & Controls	★★☆ (311)	***	•
Monitoring	SAM 05.1	CORE	Monitoring - General	★★☆ (311)	***	_
	SAM 05.2	ADDITIONAL	Monitoring - Measuring progress	*** (311)	***	•
Outputs and Outcomes	SAM 09.1	ADDITIONAL	Examples of ESG factors	*** (311)	***	_
Communication	SG 19	CORE	Disclosure of RI considerations	★☆☆ (311)	***	_

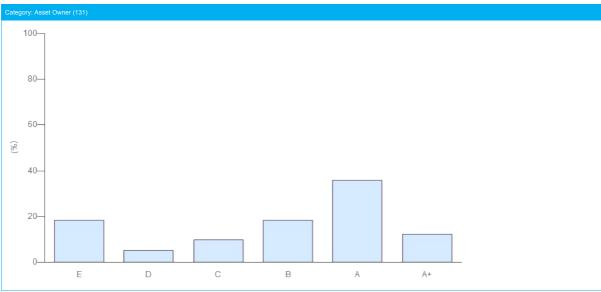
Your Indirect - Private Equity module score has been compared to relevant peer groups in a series of distribution charts below.

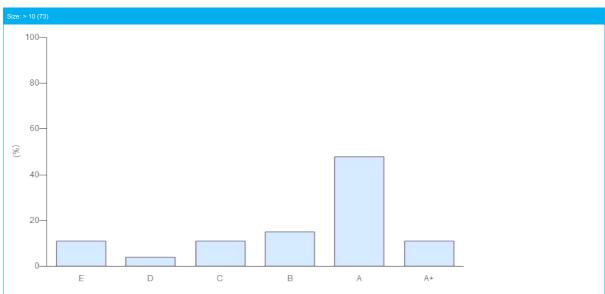
Module	INDIRECT - PRIVATE EQUITY
Band	A



Your Indirect - Private Equity module score has been compared to relevant peer groups in a series of distribution charts below.

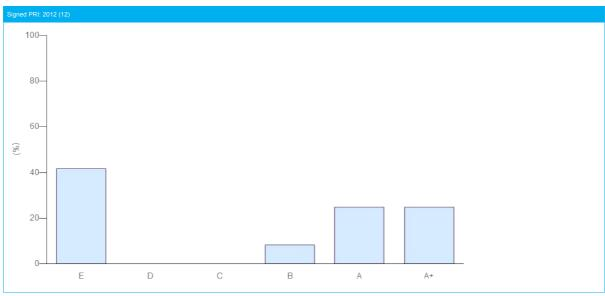
Module	INDIRECT - PRIVATE EQUITY
Band	A

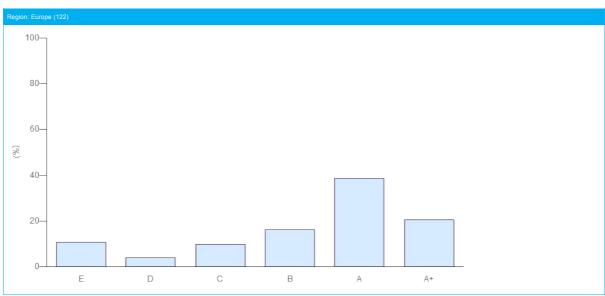




Your Indirect - Private Equity module score has been compared to relevant peer groups in a series of distribution charts below.

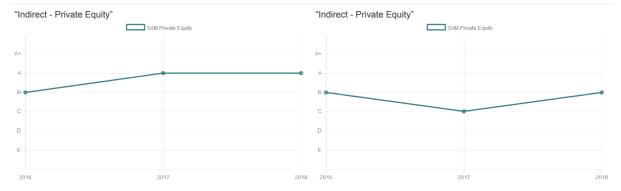
Module	INDIRECT - PRIVATE EQUITY
Band	A





Your Company Year-On-Year Performance

Average Year-On-Year Trends



DIRECT - LISTED EQUITY - INCORPORATION

MODULE OVERVIEW

The table below provides an overview of your Listed Equity Incorporation Band as well as your scores for Screening and/or Integration strategies. You receive a single score for this module, which is based on your main incorporation strategy, calculated using your reported information in indicator LEI 03. Both the Screening and Integration scores, if applicable, are presented in more detail in the following pages. Thematic approaches are not scored.

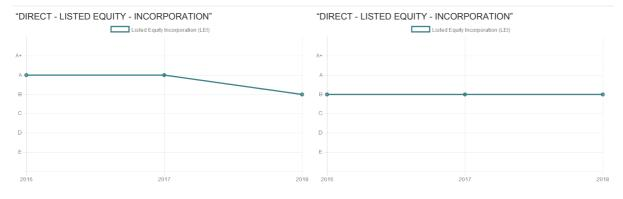
Module Band	В
Score based on	Screening
Screening	В
Integration	В
Thematic	Not Scored

OVERVIEW OF INCORPORATION STRATEGIES (LEI 03)

ESG INCORPORATION STRATEGY	PERCENTAGE OF ACTIVE LISTED EQUITY TO WHICH THE STRATEGY IS APPLIED (%)
Screening alone	9 %
Thematic alone	0 %
Integration alone	0 %
Screening + integration strategies	91 %
Thematic + integration strategies	0 %
Screening + thematic strategies	0 %
All three strategies combined	0 %
No incorporation strategies applied	0 %

Your Company Year-On-Year Performance

Average Year-On-Year Trends



Direct - LISTED EQUITY - SCREENING

Indicator Scorecard

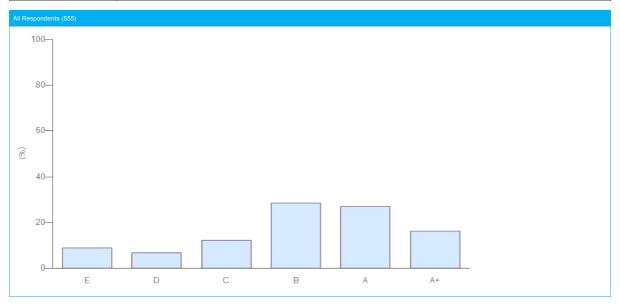
This module looks at how your organisation applies ESG screening to your internally managed listed equity holdings. If your organisation did not respond to an applicable indicator, you will see a score of

Module	LISTED EQUITY - INCORPORATION
Incorporation Strategy	SCREENING
Total Score	9 ★ (out of a maximum 15 ★ from 5 indicators including the following additionally assessed indicators: LEI 02, LEI 06)
Band	В

SECTION	INDICATOR		MEDIAN	YOUR	CHANGE AGAINST	
	NUMBER	TYPE	TOPIC	PEER SCORE (# PEERS)	SCORE	LAST YEAR
IMPLEMENTATION PROCESSES	LEI 02	ADDITIONAL	Type of ESG information used in investment decision	★★★ (554)	***	_
	LEI 03	ADDITIONAL	Information from engagement and/or voting used in investment decision-making	★★★ (554)	***	_
IMPLEMENTATION: SCREENING	LEI 05	CORE	Processes to ensure screening is based on robust analysis	★★★ (554)	***	_
	LEI 06	ADDITIONAL	Processes to ensure fund criteria are not breached	★★☆ (554)	***	_
OUTPUTS AND OUTCOMES	LEI 13	ADDITIONAL	Measurement of financial and ESG outcomes of ESG incorporation	☆☆☆ (554)	***	_
COMMUNICATION	SG 19a	CORE	Disclosure of approach to public	☆☆☆ (554)	***	•
	SG 19b	CORE	Disclosure of approach to clients/beneficiaries	★★☆ (554)	***	•

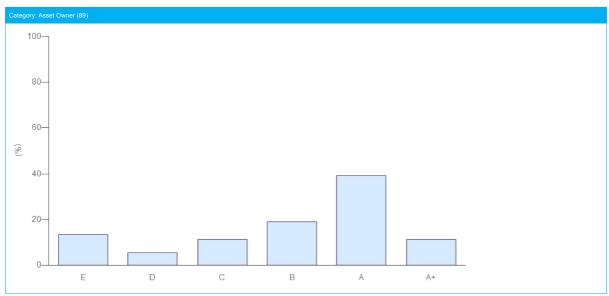
Your Direct - Listed Equity - Screening module score has been compared to relevant peer groups in a series of distribution charts below.

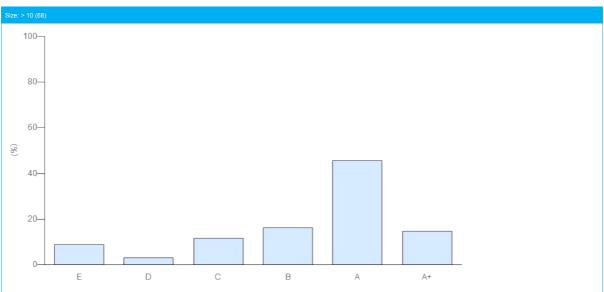
Module	DIRECT - LISTED EQUITY - SCREENING		
Band	В		



Your Direct - Listed Equity - Screening module score has been compared to relevant peer groups in a series of distribution charts below.

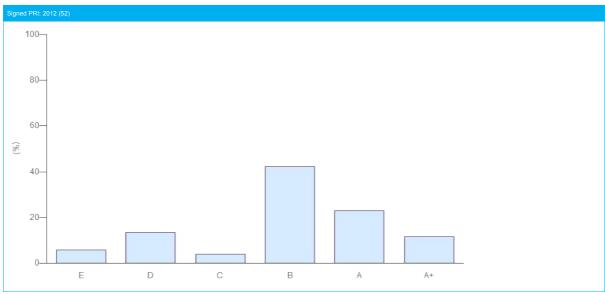
Module	DIRECT - LISTED EQUITY - SCREENING		
Band	В		

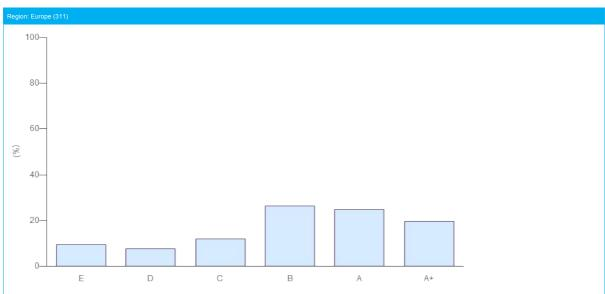




Your Direct - Listed Equity - Screening module score has been compared to relevant peer groups in a series of distribution charts below.

Module	DIRECT - LISTED EQUITY - SCREENING		
Band	В		





Direct - LISTED EQUITY - INTEGRATION

Indicator Scorecard

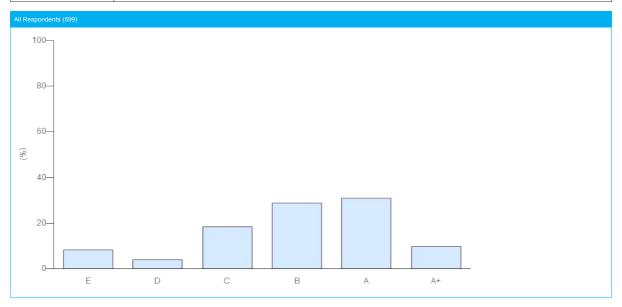
This module looks at how your organisation integrates ESG issues into investment decision making for your internally managed listed equity holdings. If your organisation did not respond to an applicable indicator, you will see a score of

Module	LISTED EQUITY - INCORPORATION		
Incorporation Strategy	INTEGRATION		
Total Score	13 ★ (out of a maximum 18 ★ from 6 indicators including the following additionally assessed indicators: LEI 02, LEI 09)		
Band	В		

OF OTION	INDICATOR			MEDIAN	YOUR	CHANGE AGAINST
SECTION	NUMBER	TYPE	TOPIC	PEER SCORE (# PEERS)	SCORE	LAST YEAR
IMPLEMENTATION PROCESSES	LEI 02	ADDITIONAL	Type of ESG information used in investment decision	★★★ (598)	***	_
	LEI 03	ADDITIONAL	Information from engagement and/or voting used in investment decision-making	★★★ (598)	***	_
IMPLEMENTATION: INTEGRATION	LEI 08	CORE	Review ESG issues while researching companies/sectors	★★☆ (598)	***	•
	LEI 09	ADDITIONAL	Processes to ensure integration is based on robust analysis	★★★ (598)	***	•
	LEI 10	CORE	Aspects of analysis ESG information is integrated into	★★☆ (598)	***	_
OUTPUTS AND OUTCOMES	LEI 13	ADDITIONAL	Measurement of financial and ESG outcomes of ESG incorporation	☆☆☆ (598)	***	_
COMMUNICATION	SG 19a	CORE	Disclosure of approach to public	★★☆ (598)	***	•
	SG 19b	CORE	Disclosure of approach to clients/beneficiaries	ታታታ (598)	***	•

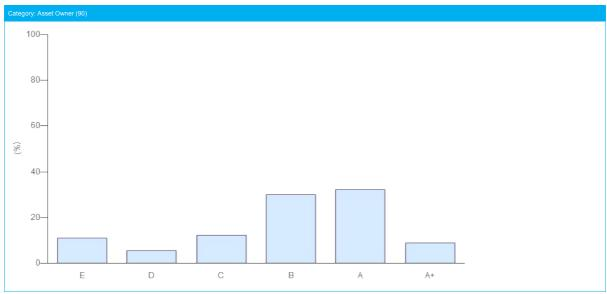
Your Direct - Listed Equity - Integration module score has been compared to relevant peer groups in a series of distribution charts below.

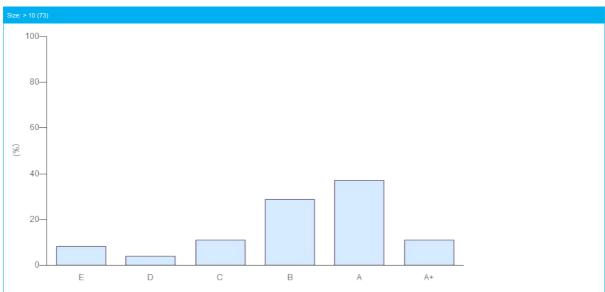
Module	DIRECT - LISTED EQUITY - INTEGRATION		
Band	В		



Your Direct - Listed Equity - Integration module score has been compared to relevant peer groups in a series of distribution charts below.

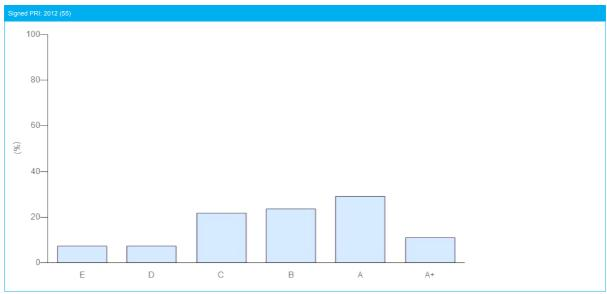
Module	DIRECT - LISTED EQUITY - INTEGRATION
Band	В

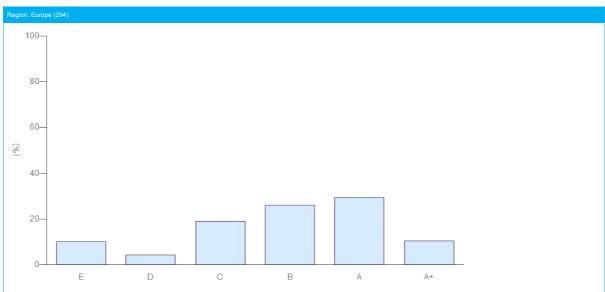




Your Direct - Listed Equity - Integration module score has been compared to relevant peer groups in a series of distribution charts below.

Module	DIRECT - LISTED EQUITY - INTEGRATION
Band	В





DIRECT - LISTED EQUITY - ACTIVE OWNERSHIP

MODULE OVERVIEW

The table below provides an overview of your Listed Equity Active Ownership Band. This is based on your score for engagement and (proxy) voting.

If applicable, you will see a separate score for engagements run internally, collaboratively and through service providers. Your engagement score is based on your main engagement approach, calculated using your reported information in indicator LEA 11. Your main approach is based on the combination of the quantity and comprehensiveness of engagements and your role/involvement. The Engagement score is not dependent on how you conduct your engagements and the top score can be achieved regardless of who conducts the engagements. For more information please see the assessment methodology and detailed methodology.

The scores for each applicable engagement approach are presented in more detail in the following pages.

Active Ownership Band	В
Engagement Band	В
Score based on:	Individual & Collaborative
Individual Engagement Band	В
Collaborative Engagement Band	В
Service Provider Engagement Band	NA
(Proxy) Voting Band	С

DIRECT - LISTED EQUITY - INDIVIDUAL ENGAGEMENTS

Indicator Scorecard

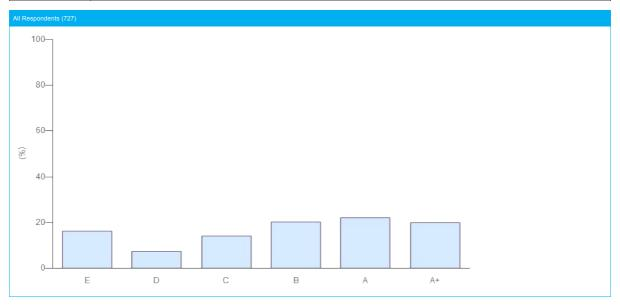
This section looks at how your organisation carries out engagements individually through internal staff. If your organisation did not respond to an applicable indicator, you will see a score of

Section	LISTED EQUITY - INDIVIDUAL ENGAGEMENTS
Type of Engagement	INDIVIDUAL/INTERNAL STAFF ENGAGEMENTS
Total Score	18 ★ (out of a maximum 27 ★ from indicators including the following additionally assessed indicators: LEA 09, LEA 11b, LEA 11c)
Band	В

SECTION			INDICATOR	MEDIAN	YOUR	CHANGE AGAINST
SECTION	NUMBER	TYPE	TOPIC	PEER SCORE (# PEERS)	SCORE	LAST YEAR
OVERVIEW	LEA 01	CORE	Description of approach to engagement	*** (726)	***	•
INTERNAL	LEA 03	CORE	Process for dentifying and prioritising engagement activities	*** (726)	***	•
PROCESSES	LEA 04	CORE	Objectives for engagement activities	★★☆ (726)	***	_
GENERAL PROCESSES	LEA 09	ADDITIONAL	Share insights from engagements with internal/external managers	*** (726)	***	•
OUTPUTS AND OUTCOMES	LEA 11a	CORE	Number of companies engaged with, intensity of engagement and effort	*** (726)	***	•
	LEA 11b	ADDITIONAL		☆☆☆ (726)	***	•
	LEA 11c	ADDITIONAL		☆☆☆ (726)	***	•
	LEA 12	ADDITIONAL	Engagement methods	★☆☆ (726)	***	•
	LEA 14	ADDITIONAL	Engagements on E, S and/or G issues	*** (726)	***	_
COMMUNICATION	SG 19a	CORE	Disclosure of approach to public	★★☆ (726)	***	_
	SG 19b	CORE	Disclosure of approach to clients/beneficiarie	☆☆☆ (726)	***	_

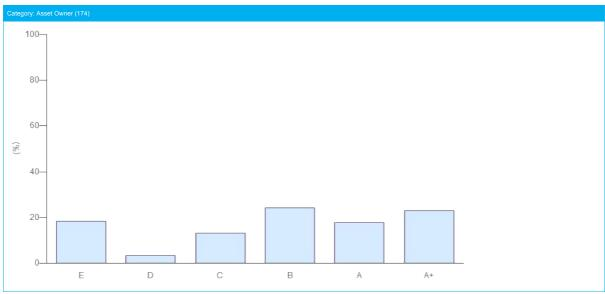
Your Direct - Listed Equity - Individual Engagements module score has been compared to relevant peer groups in a series of distribution charts below.

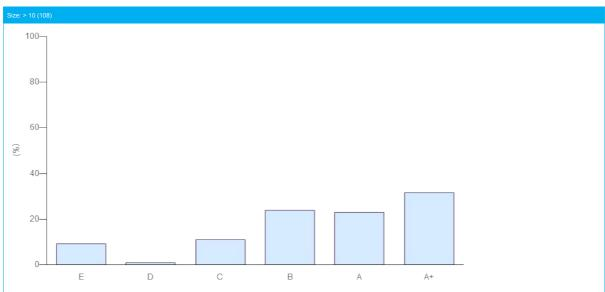
Module	DIRECT - LISTED EQUITY - INDIVIDUAL ENGAGEMENTS
Band	В



Your Direct - Listed Equity - Individual Engagements module score has been compared to relevant peer groups in a series of distribution charts below.

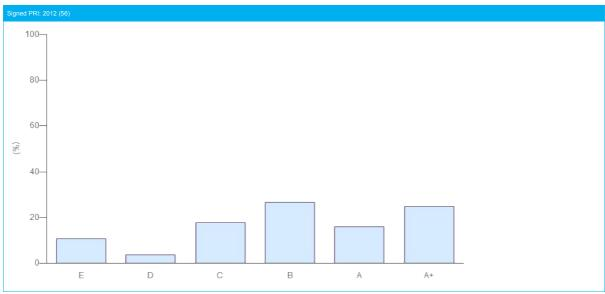
Module	DIRECT - LISTED EQUITY - INDIVIDUAL ENGAGEMENTS
Band	В

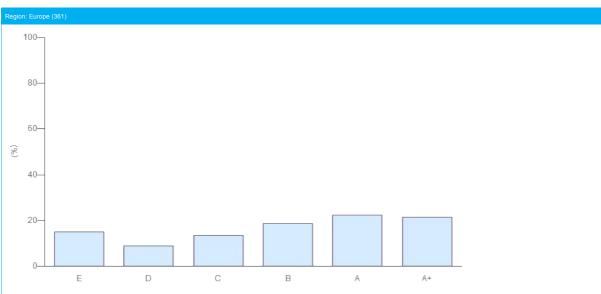




Your Direct - Listed Equity - Individual Engagements module score has been compared to relevant peer groups in a series of distribution charts below.

Module	DIRECT - LISTED EQUITY - INDIVIDUAL ENGAGEMENTS
Band	В





Direct - LISTED EQUITY - COLLABORATIVE ENGAGEMENTS

Indicator Scorecard

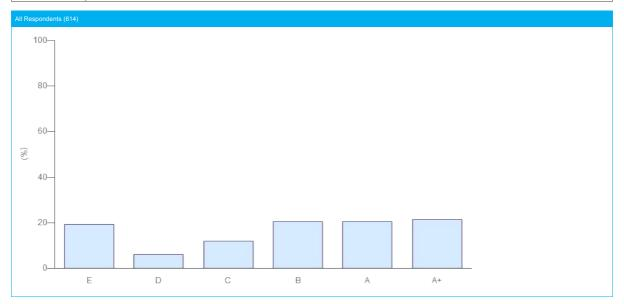
This section looks at how your organisation carries out engagements via collaborations. If your organisation did not respond to an applicable indicator, you will see a score of

Section	LISTED EQUITY - COLLABORATIVE ENGAGEMENTS
Type of Engagement	COLLABORATIVE ENGAGEMENTS
Total Score	20 ★ (out of a maximum 27 ★ from indicators including the following additionally assessed indicators: LEA 09, LEA 11b, LEA 11c)
Band	В

SECTION			INDICATOR	MEDIAN	YOUR	CHANGE AGAINST
SECTION	NUMBER	TYPE	TOPIC	PEER SCORE (# PEERS)	SCORE	LAST YEAR
OVERVIEW	LEA 01	CORE	Description of approach to engagement	★★★ (614)	***	•
COLLABORATIVE	LEA 05	CORE	Process for identifying and prioritising engagement activities	★★★ (614)	***	•
PROCESSES	LEA 06	CORE	Objectives for engagement activities	★★☆ (614)	***	•
GENERAL PROCESSES	LEA 09	ADDITIONAL	Share insights from engagements with internal/external managers	★★☆ (614)	***	•
	LEA 11a	CORE	Number of companies engaged with, intensity of engagement and effort	*** (614)	***	•
	LEA 11b	ADDITIONAL		☆☆☆ (614)	***	•
OUTPUTS AND OUTCOMES	LEA 11c	ADDITIONAL		☆☆☆ (614)	***	•
	LEA 12	ADDITIONAL	Engagement methods	★☆☆ (614)	***	•
	LEA 14	ADDITIONAL	Engagements on E, S and/or G issues	*** (614)	***	_
COMMUNICATION	SG 19a	CORE	Disclosure of approach to public	★★☆ (614)	***	_
	SG 19b	CORE	Disclosure of approach to clients/beneficiaries	☆☆☆ (614)	***	_

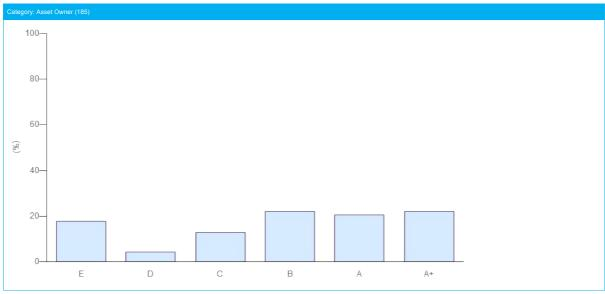
Your Direct - Listed Equity - Collaborative Engagements module score has been compared to relevant peer groups in a series of distribution charts below.

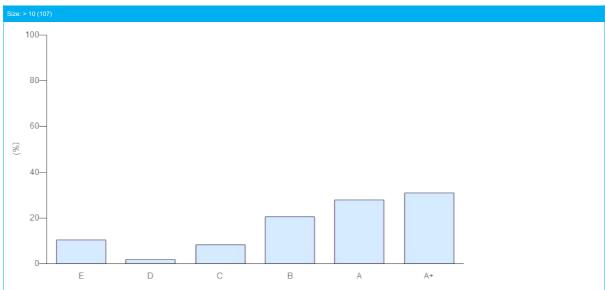
Module	DIRECT - LISTED EQUITY - COLLABORATIVE ENGAGEMENTS
Band	В



Your Direct - Listed Equity - Collaborative Engagements module score has been compared to relevant peer groups in a series of distribution charts below.

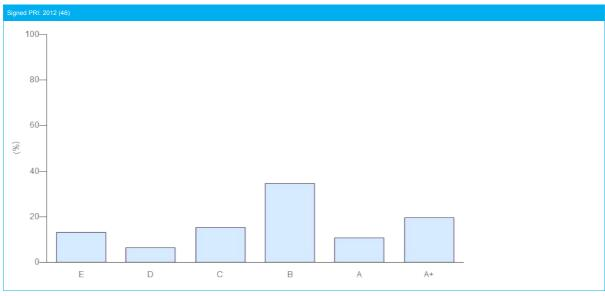
Module	DIRECT - LISTED EQUITY - COLLABORATIVE ENGAGEMENTS
Band	В

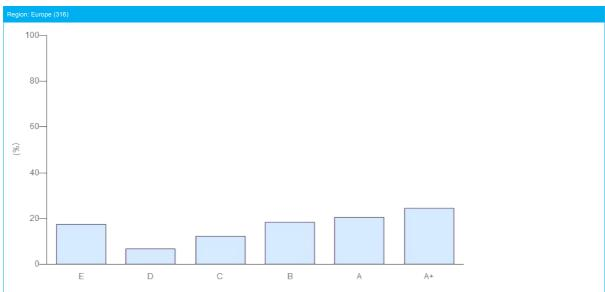




Your Direct - Listed Equity - Collaborative Engagements module score has been compared to relevant peer groups in a series of distribution charts below.

Module	DIRECT - LISTED EQUITY - COLLABORATIVE ENGAGEMENTS
Band	В





Direct - LISTED EQUITY - (PROXY) VOTING

Indicator Scorecard

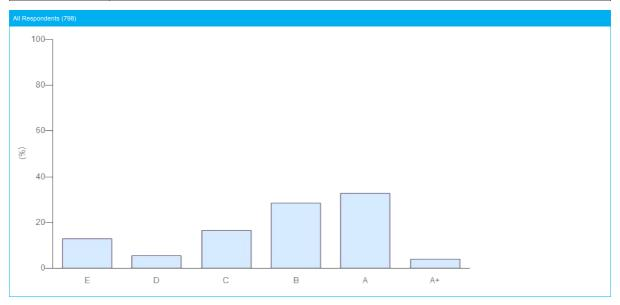
This section looks at how your organisation conducts (proxy) voting and shareholder resolutions decided upon by you or on your behalf by service providers in relation to your listed equity holdings. If your organisation did not respond to an applicable indicator, you will see a score of

Section	(PROXY) VOTING & SHAREHOLDER RESOLUTIONS
Total Score	10 ★ (out of a maximum 21 ★ from 7 indicators including the following additionally assessed indicators: LEA 22)
Band	С

SECTION			INDICATOR	MEDIAN	YOUR	CHANGE AGAINST
SECTION	NUMBER	TYPE	TOPIC	PEER SCORE (# PEERS)	SCORE	LAST YEAR
	LEA 15	CORE	Voting policy	★★★ (797)	***	_
DDOCESS	LEA 17	ADDITIONAL	Reviewing service provider voting recommendations	☆☆☆ (797)	N/A	_
PROCESS	LEA 19	ADDITIONAL	Securities lending programme	☆☆☆ (797)	***	_
	LEA 20	CORE	Informing companies of the rationale of abstaining/voting against management	★★☆ (797)	***	_
OUTPUTS & OUTCOMES	LEA 21	CORE	Percentage of (proxy) votes cast	*** (797)	***	_
OUTPUTS & OUTCOMES	LEA 22	ADDITIONAL	Voting instructions issued	*** (797)	***	_
COMMUNICATION	SG 19a	CORE	Disclosure of approach to public	★★☆ (797)	***	•
COMMONICATION	SG 19b	CORE	Disclosure of approach to clients/beneficiaries	☆☆☆ (797)	***	•

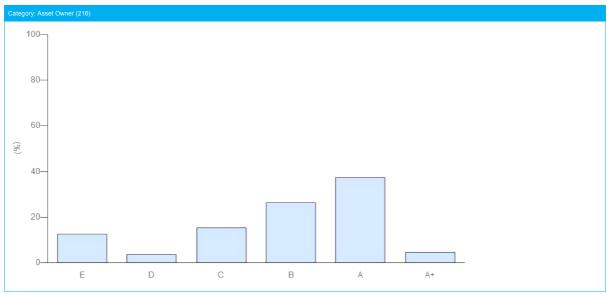
Your Direct - Listed Equity - Proxy voting module score has been compared to relevant peer groups in a series of distribution charts below.

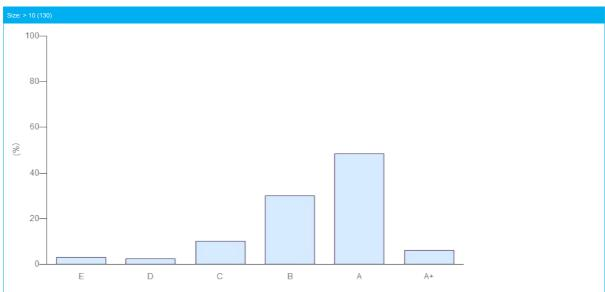
Module	DIRECT - LISTED EQUITY - PROXY VOTING
Band	c



Your Direct - Listed Equity - Proxy voting module score has been compared to relevant peer groups in a series of distribution charts below.

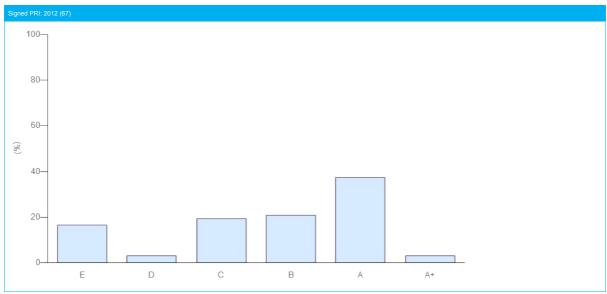
Module	DIRECT - LISTED EQUITY - PROXY VOTING
Band	c

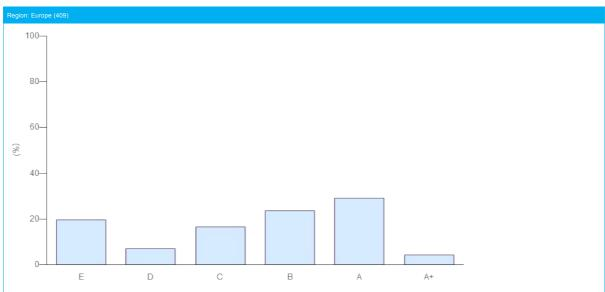




Your Direct - Listed Equity - Proxy voting module score has been compared to relevant peer groups in a series of distribution charts below.

Module	DIRECT - LISTED EQUITY - PROXY VOTING
Band	С





DIRECT - FIXED INCOME (SSA)

Indicator Scorecard

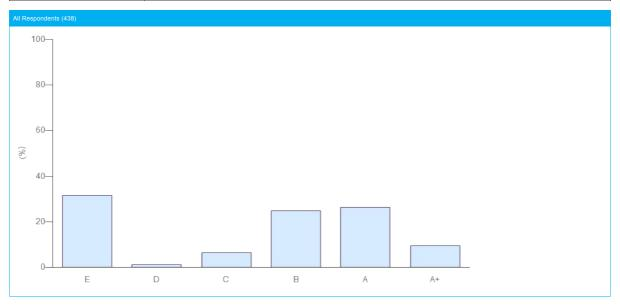
 $This \ module \ looks \ at \ how \ your \ organisation \ applies \ ESG \ to \ your \ internally \ managed \ fixed \ income \ (SSA) \ holdings.$

Module	FIXED INCOME (SSA)
Total Score	20 ★ (out of a maximum 27 ★ from 9 indicators including the following additionally assessed indicators: FI 13, FI 10)
Band	В

SECTION			INDICATOR			CHANGE AGAINST
SECTION	NUMBER	TYPE	TOPIC	PEER SCORE (# PEERS)	SCORE	LAST YEAR
	FI 02.1	CORE	ESG issues and issuer research	*** (439)	***	_
IMPLEMENTATION PROCESSES	FI 02.2	CORE	ESG issues and issuer research	*** (439)	***	_
	FI 03	CORE	Processes to ensure analysis is robust	★★☆ (439)	***	•
	FI 06	ADDITIONAL	Examples of ESG factors in screening process	☆☆☆ (439)	N/A	_
IMPLEMENTATION:	FI 7a	CORE	Negative Screening - ensuring criteria are met	★★☆ (369)	N/A	-
SCREENING	FI 7b	CORE	Positive Screening - ensuring criteria are met	★☆☆ (288)	N/A	-
	FI 7c	CORE	Norms Screening - ensuring criteria are met	★☆☆ (289)	N/A	-
IMPLEMENTATION:	FI 09	CORE	Thematic investing - themed bond processes	*** (245)	***	-
THEMATIC	FI 10	ADDITIONAL	Thematic investing - assessing impact	*** (439)	***	-
IMPLEMENTATION:	FI 12	CORE	Integration - ESG information in investment processes	☆☆☆ (439)	***	_
INTEGRATION	FI 13	ADDITIONAL	Integration - E,S and G issues reviewed	★☆☆ (439)	***	_
OUTPUTS AND OUTCOMES	FI 18	ADDITIONAL	Financial/ESG performance	☆☆☆ (1450)	***	_
COMMUNICATION	SG 19a	CORE	Disclosure of approach to public	★★☆ (439)	***	_
COMMONICATION	SG 19b	CORE	Disclosure of approach to clients/beneficiaries	☆☆☆ (439)	***	_

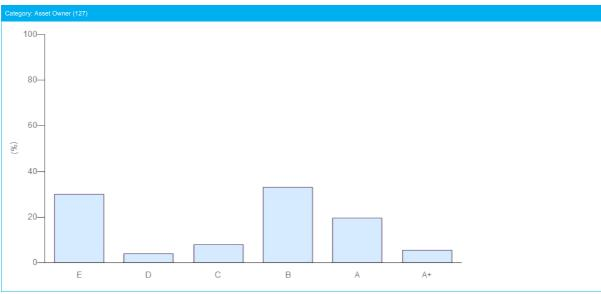
Your Direct - Fixed Income SSA module score has been compared to relevant peer groups in a series of distribution charts below.

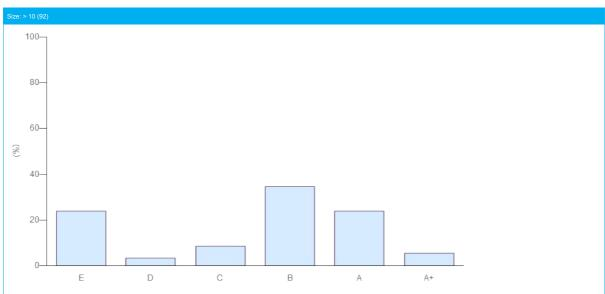
Module	DIRECT - FIXED INCOME SSA
Band	В



Your Direct - Fixed Income SSA module score has been compared to relevant peer groups in a series of distribution charts below.

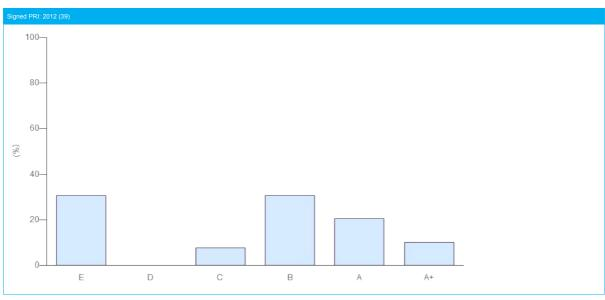
Module	DIRECT - FIXED INCOME SSA
Band	В

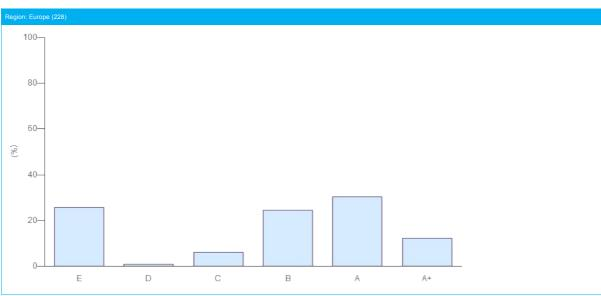




Your Direct - Fixed Income SSA module score has been compared to relevant peer groups in a series of distribution charts below.

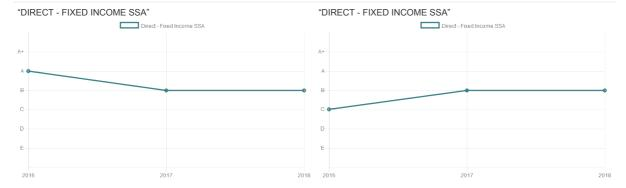
Module	DIRECT - FIXED INCOME SSA
Band	В





Your Company Year-On-Year Performance

Average Year-On-Year Trends



DIRECT - FIXED INCOME CORPORATE (FINANCIAL)

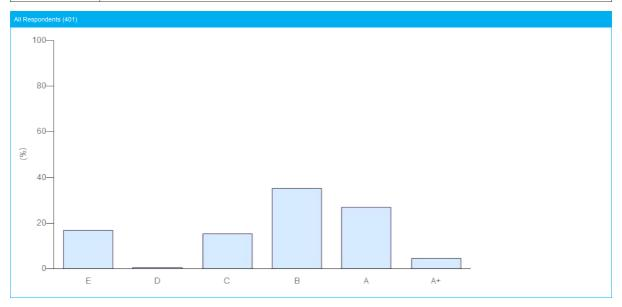
Indicator Scorecard

Module	FIXED INCOME CORPORATE (FINANCIAL)
Total Score	30 ★ (out of a maximum 39 ★ from 13 indicators including the following additionally assessed indicators: FI 13, FI 17, FI 16, FI 10)
Band	A

OF OTHER	INDICATOR			MEDIAN	YOUR	CHANGE AGAINST
SECTION	NUMBER	TYPE	TOPIC	PEER SCORE (# PEERS)	SCORE	LAST YEAR
	FI 02.1	CORE	ESG issues and issuer research	★★★ (401)	***	_
IMPLEMENTATION PROCESSES	FI 02.2	CORE	ESG issues and issuer research	★★★ (401)	***	_
	FI 03	CORE	Processes to ensure analysis is robust	★★☆ (401)	***	•
	FI 06	ADDITIONAL	Examples of ESG factors in screening process	☆☆☆ (401)	***	•
IMPLEMENTATION:	FI 7a	CORE	Negative Screening - ensuring criteria are met	★★★ (328)	***	_
SCREENING	FI 7b	CORE	Positive Screening - ensuring criteria are met	★★☆ (230)	N/A	_
	FI 7c	CORE	Norms Screening - ensuring criteria are met	★★☆ (235)	N/A	_
IMPLEMENTATION: THEMATIC	FI 09	CORE	Thematic investing - themed bond processes	★☆☆ (173)	***	_
	FI 10	ADDITIONAL	Thematic investing - assessing impact	☆☆☆ (401)	***	_
IMPLEMENTATION:	FI 12	CORE	Integration - ESG information in investment processes	★★★ (401)	***	_
INTEGRATION	FI 13	ADDITIONAL	Integration - E,S and G issues reviewed	★★★ (401)	***	_
	FI 15	CORE	Engagement overview and coverage	☆☆☆ (401)	***	_
ENGAGEMENT	FI 16	ADDITIONAL	Engagement method	★★☆ (401)	***	_
	FI 17	ADDITIONAL	Engagement policy disclosure	☆☆☆ (401)	***	•
OUTPUTS AND OUTCOMES	FI 18	ADDITIONAL	Financial/ESG performance	☆☆☆ (401)	***	_
COMMUNICATION	SG 19a	CORE	Disclosure of approach to public	★★☆ (401)	***	_
	SG 19b	CORE	Disclosure of approach to clients/beneficiaries	☆☆☆ (401)	***	_

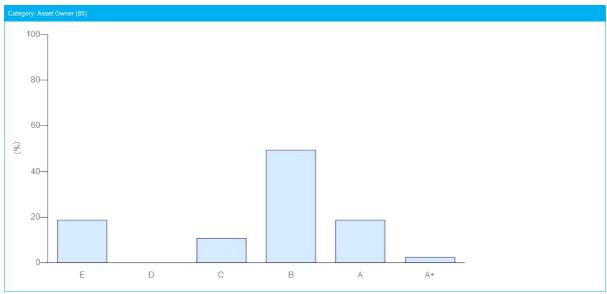
Your Direct - Fixed Income Corporate Financial module score has been compared to relevant peer groups in a series of distribution charts below.

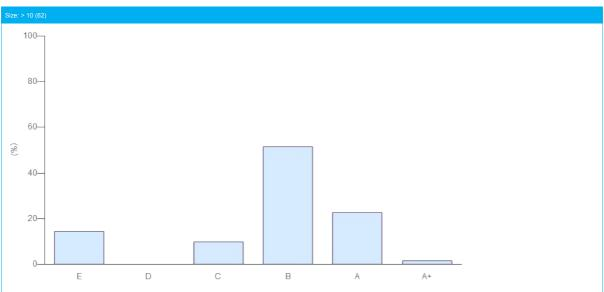
Module	DIRECT - FIXED INCOME CORPORATE FINANCIAL
Band	A



Your Direct - Fixed Income Corporate Financial module score has been compared to relevant peer groups in a series of distribution charts below.

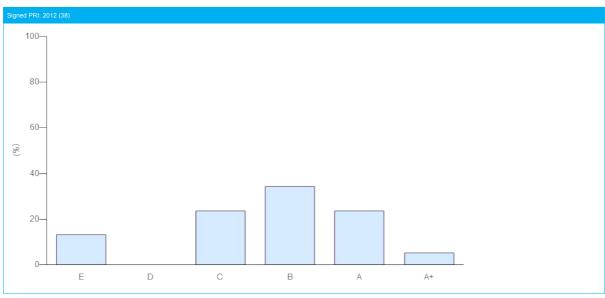
Module	DIRECT - FIXED INCOME CORPORATE FINANCIAL
Band	A

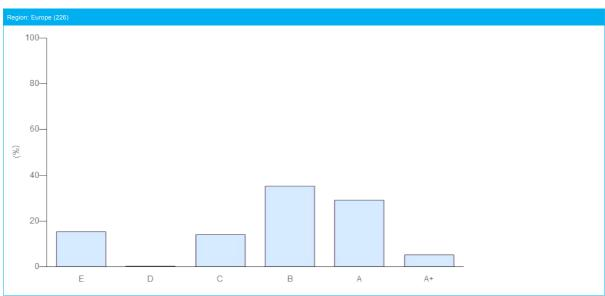




Your Direct - Fixed Income Corporate Financial module score has been compared to relevant peer groups in a series of distribution charts below.

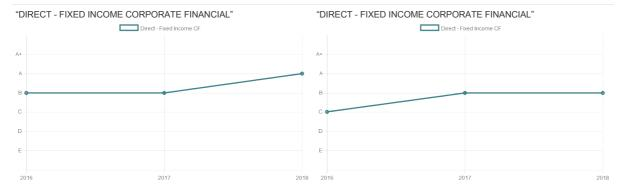
Module	DIRECT - FIXED INCOME CORPORATE FINANCIAL
Band	A





Your Company Year-On-Year Performance

Average Year-On-Year Trends



DIRECT - FIXED INCOME CORPORATE (NON-FINANCIAL)

Indicator Scorecard

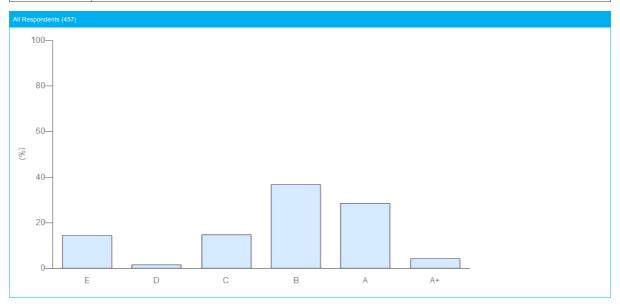
Module	FIXED INCOME CORPORATE (NON-FINANCIAL)		
Total Score	30 ★ (out of a maximum 39 ★ from 13 indicators including the following additionally assessed indicators: FI 13, FI 17, FI 16, FI 10)		
Band	A		

OFOTION	INDICATOR			MEDIAN	YOUR	CHANGE AGAINST
SECTION	NUMBER	TYPE	TOPIC	PEER SCORE (# PEERS)	SCORE	LAST YEAR
	FI 02.1	CORE	ESG issues and issuer research	*** (457)	***	_
IMPLEMENTATION PROCESSES	FI 02.2	CORE	ESG issues and issuer research	★★★ (457)	***	_
	FI 03	CORE	Processes to ensure analysis is robust	★★☆ (457)	***	•
	FI 06	ADDITIONAL	Examples of ESG factors in screening process	☆☆☆ (457)	***	•
IMPLEMENTATION:	FI 07a	CORE	Negative Screening - ensuring criteria are met	★★★ (374)	***	_
SCREENING	FI 07b	CORE	Positive Screening - ensuring criteria are met	★★☆ (250)	N/A	_
	FI 07c	CORE	Norms Screening - ensuring criteria are met	★★☆ (266)	N/A	_
IMPLEMENTATION: THEMATIC	FI 09	CORE	Thematic investing - themed bond processes	★☆☆ (186)	***	_
	FI 10	ADDITIONAL	Thematic investing - assessing impact	☆☆☆ (457)	***	_
IMPLEMENTATION:	FI 12	CORE	Integration - ESG information in investment processes	*** (457)	***	_
INTEGRATION	FI 13	ADDITIONAL	Integration - E,S and G issues reviewed	*** (457)	***	_
	FI 15	CORE	Engagement overview and coverage	☆☆☆ (457)	***	_
ENGAGEMENT	FI 16	ADDITIONAL	Engagement method	★★☆ (457)	***	_
	FI 17	ADDITIONAL	Engagement policy disclosure	☆☆☆ (457)	***	•
OUTPUTS AND OUTCOMES	FI 18	ADDITIONAL	Financial/ESG performance	☆☆☆ (457)	***	_
COMMUNICATION	SG 19a	CORE	Disclosure of approach to public	★★☆ (457)	***	_
	SG 19b	CORE	Disclosure of approach to clients/beneficiaries	☆☆☆ (457)	***	_

ASSESSMENT ASSESSMENT

Your Direct - Fixed Income Corporate Non-Financial module score has been compared to relevant peer groups in a series of distribution charts below.

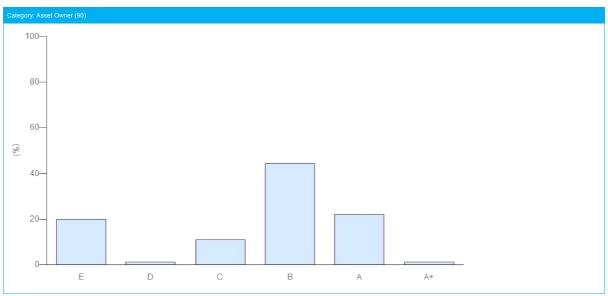
Module	DIRECT - FIXED INCOME CORPORATE NON-FINANCIAL
Band	A

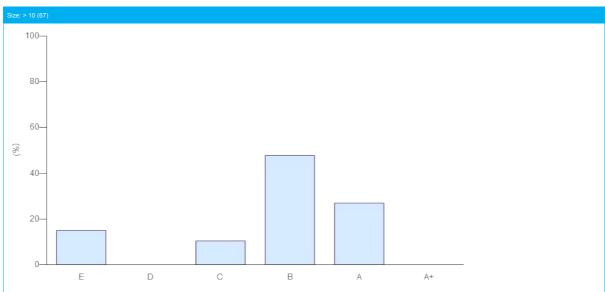


ASSESSMENT ASSESSMENT

Your Direct - Fixed Income Corporate Non-Financial module score has been compared to relevant peer groups in a series of distribution charts below.

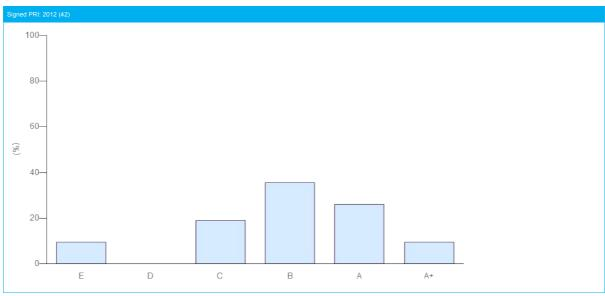
Module	DIRECT - FIXED INCOME CORPORATE NON-FINANCIAL
Band	A

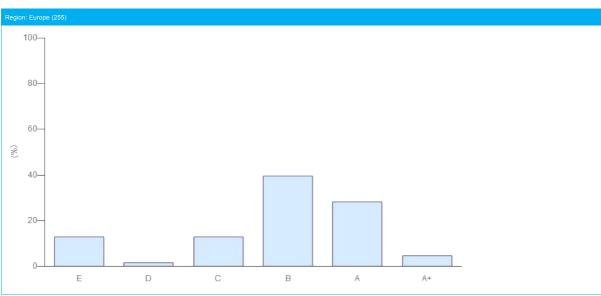




Your Direct - Fixed Income Corporate Non-Financial module score has been compared to relevant peer groups in a series of distribution charts below.

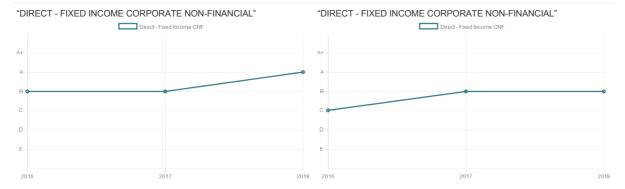
Module	DIRECT - FIXED INCOME CORPORATE NON-FINANCIAL
Band	A





Your Company Year-On-Year Performance

Average Year-On-Year Trends



DIRECT - PROPERTY

Indicator Scorecard

 $This \ module \ looks \ at \ responsible \ investment \ implementation \ during \ fundraising, \ pre-\ and \ post-investment \ processes.$

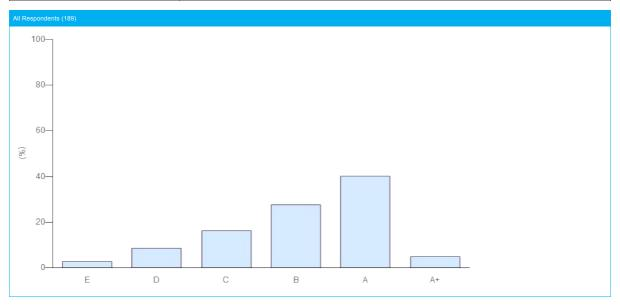
Module	PROPERTY
Total Score	36 ★ (out of a maximum 48 ★ from 16 indicators including the following additionally assessed indicators: PR 05, PR 15)
Band	В

SECTION	INDICATOR			MEDIAN	YOUR	CHANGE AGAINST
SECTION	NUMBER	TYPE	TOPIC	PEER SCORE (# PEERS)	SCORE	LAST YEAR
OVERVIEW	PR 01	CORE	Responsible Property Investment (RPI) policy	★★★ (189)	***	_
FUNDRAISING	PR 02	CORE	Fund placement documents and RI	★★☆ (116)	N/A	_
1 GNDI V NOING	PR 03	ADDITIONAL	Formal commitments to RI	★☆☆ (109)	N/A	_
	PR 04	CORE	Incorporating ESG issues when selecting investments	★★★ (189)	***	•
PRE-INVESTMENT	PR 05	ADDITIONAL	Types of ESG information considered in investment selection	★★★ (189)	***	_
	PR 06	CORE	ESG issues impact in selection process	★★★ (176)	***	_
SELECTION, APOINTMENT &	PR 07a	CORE	ESG issues in selection	★★★ (140)	***	•
MONITORING THIRD-PARTY PROPERTY	PR 07b	CORE	ESG issues in appointment	*** (140)	***	•
MANAGERS	PR 07c	CORE	ESG issues in monitoring	*** (140)	***	•
	PR 09	CORE	ESG targets that were set and monitored	★★☆ (189)	***	_
	PR 11a	CORE	Developments and refurbishments	★★★ (189)	***	_
POST-INVESTMENT	PR 11b	CORE	ESG Considerations	★★★ (189)	***	_
FOST-INVESTIMENT	PR 12	CORE	Occupier engagement	★☆☆ (189)	***	•
	PR 13	ADDITIONAL	Green leases or MOUs	☆☆☆ (172)	***	_
	PR 14	ADDITIONAL	Proportion of assets engaged with on community issues	☆☆☆ (189)	***	_
OUTPUTS	PR 15	ADDITIONAL	ESG issues affected financial/ESG performance	★★☆ (189)	***	_
COMMUNICATION	SG 19a	CORE	Disclosure of approach to public	*** (189)	***	•
CONNINGATION	SG 19b	CORE	Disclosure of approach to clients/beneficiaries	★☆☆ (189)	***	•

ASSESSMENT ASSESSMENT

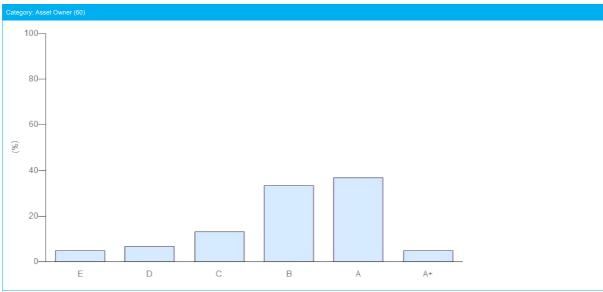
Your Direct - Property module score has been compared to relevant peer groups in a series of distribution charts below.

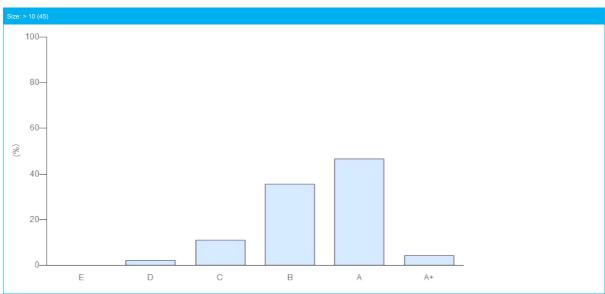
Module	DIRECT - PROPERTY
Band	В



Your Direct - Property module score has been compared to relevant peer groups in a series of distribution charts below.

Module	DIRECT - PROPERTY
Band	В

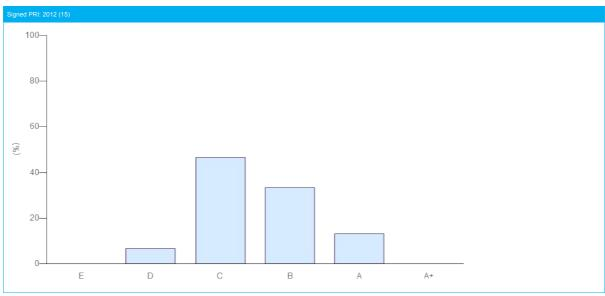


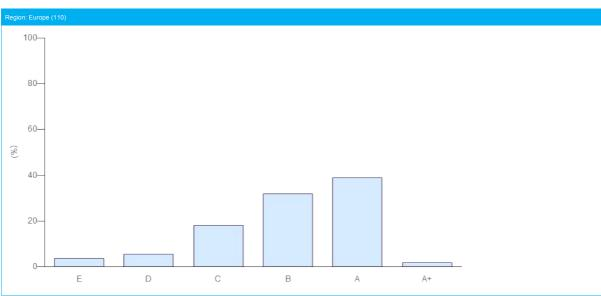


ASSESSMENT ASSESSMENT

Your Direct - Property module score has been compared to relevant peer groups in a series of distribution charts below.

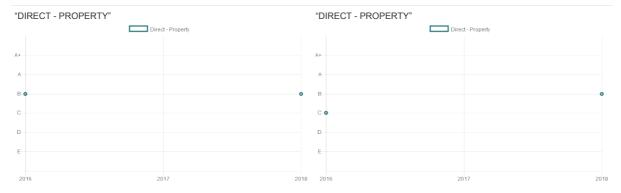
Module	DIRECT - PROPERTY
Band	В





Your Company Year-On-Year Performance

Average Year-On-Year Trends



ASSESSMENT ASSESSMENT